

OXFORD PROPERTIES

OXFORD

LOCAL GMP DEVELOPMENT PORTFOLIO

Oxford is a leading global real estate investor, asset manager and builder of businesses. They build, buy and grow defined real estate operating businesses with world-class management teams.

Today, Oxford and their portfolio companies manage nearly \$63 billion of assets and 160 million square feet of commercial space across four continents and eight sectors on behalf of investment partners.

UNPARALLELED PARTNERSHIP WITH BLUE-CHIP COMPANIES



























172 MIDDLESEX BEDFORD, MA 140,000 SF







23 SYCAMORE MEDFORD, MA 108,000 SF



PROPERTY HIGHLIGHTS



140,000 SF



36' clear height



Four (4) exterior tailboard height loading docks



One (1) 10' x 12' drive-in door



Q1 2023 Delivery



6,000 amps of power



STRATEGICALLY POSITIONED

The City of Marlborough offers unparalleled suburban amenities, hospitality options, convenience retail, fast-casual dining and leisure opportunities:



Chick-Fil-A

Hyatt Regency

B.Good

Bank of America

TITLE Boxing

Fairfield Inn & Suites by Marriott

Evviva Trattoria Dalla Nails & Spa

Protein House

Qdoba Mexican Eats

Friendly's

Hot Table Panini

Muse Paintbar

Half Axe

Oxford Smiles

Euorpean Wax Center

Dellaria Salons

Pro Clean Auto Wash

Sports Clips 110 Grill (2)

149 HAYES

RK CENTERS

Panera

Embassy Suites

Office Max

Five Guys

McDonalds

Hannaford Starbucks

Boston Market

Planet Fitness

Subway Chipotle Longhorn

Steakhouse







BUILDING SPECIFICATIONS

BUILDING AREA: 140,000 SF

BREAKDOWN: 1st Floor: 100,000 SF 2nd Floor: 40,000 SF

LAND AREA: 24 acres

PARKING: 300 spaces

CLEAR HEIGHT: 36' clear height in the high bay area 18' clear height below the second floor

(4) tailgate height loading docks

LOADING: (1) trash compactor in a bay adjacent to loading docks

(1) exterior roll up door (10' x 12')

(2) Total:

ELEVATORS: (1) 3,500 lb. capacity

(1) 5,000 lb. capacity with roof access

COLUMN 40' X 45' (high bay)

SPACING: 40' x 40' (remainder of premises)

POWER: 6,000 amps

FLOOR LOAD: First Floor: Slab on grade, floor load 150 lbs/sf

Second Floor: Floor load up to 150 lbs/sf

BUILDING Steel columns and beams

EXTERIOR: Insulated metal panels

WINDOWS: Mix of aluminum-framed storefront and curtain

wall. Windows are fixed / non-operable.

ROOF: Non-ballsted mechanically fastened EPDM

TPO or PVC roofing system

MECHANICAL EQUIPMENT: Graded level area approx. 58' deep x 240' long

Water: 8" SERVICES: Sewer: 8"

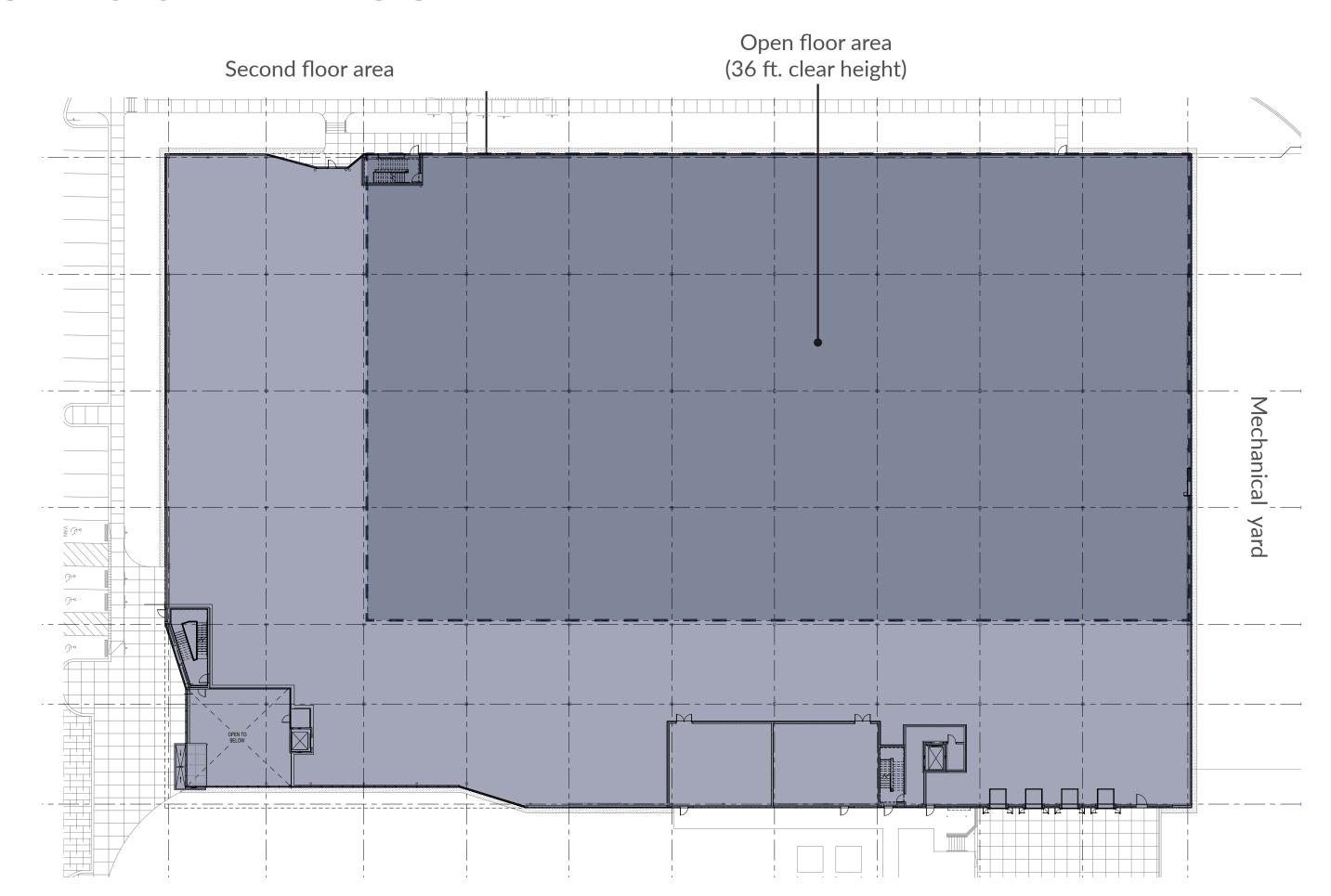
Fire Protection: 10"

Water & Sewer: City of Marlborough

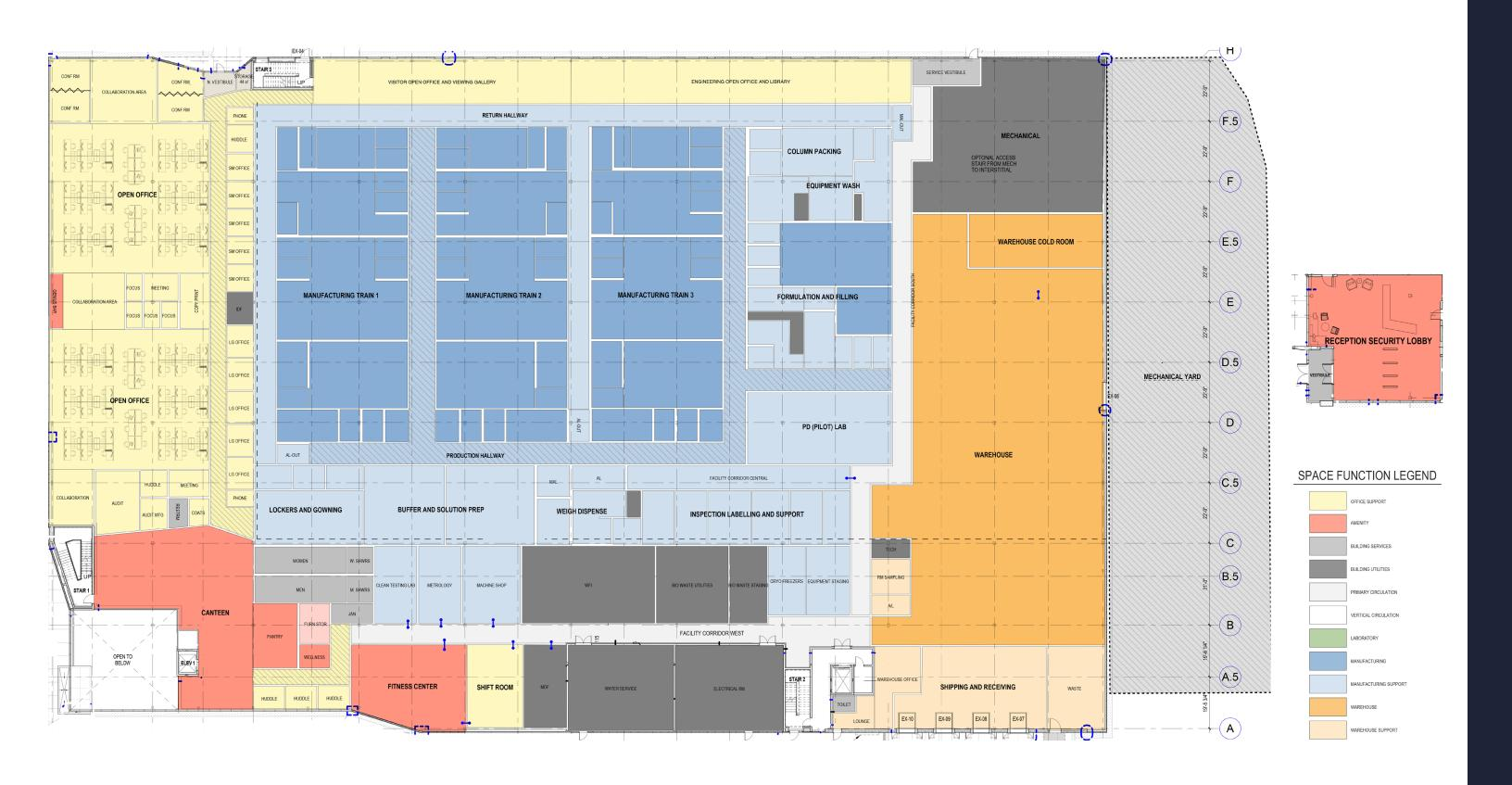
UTILITIES: Electric: National Grid

Gas: Eversource

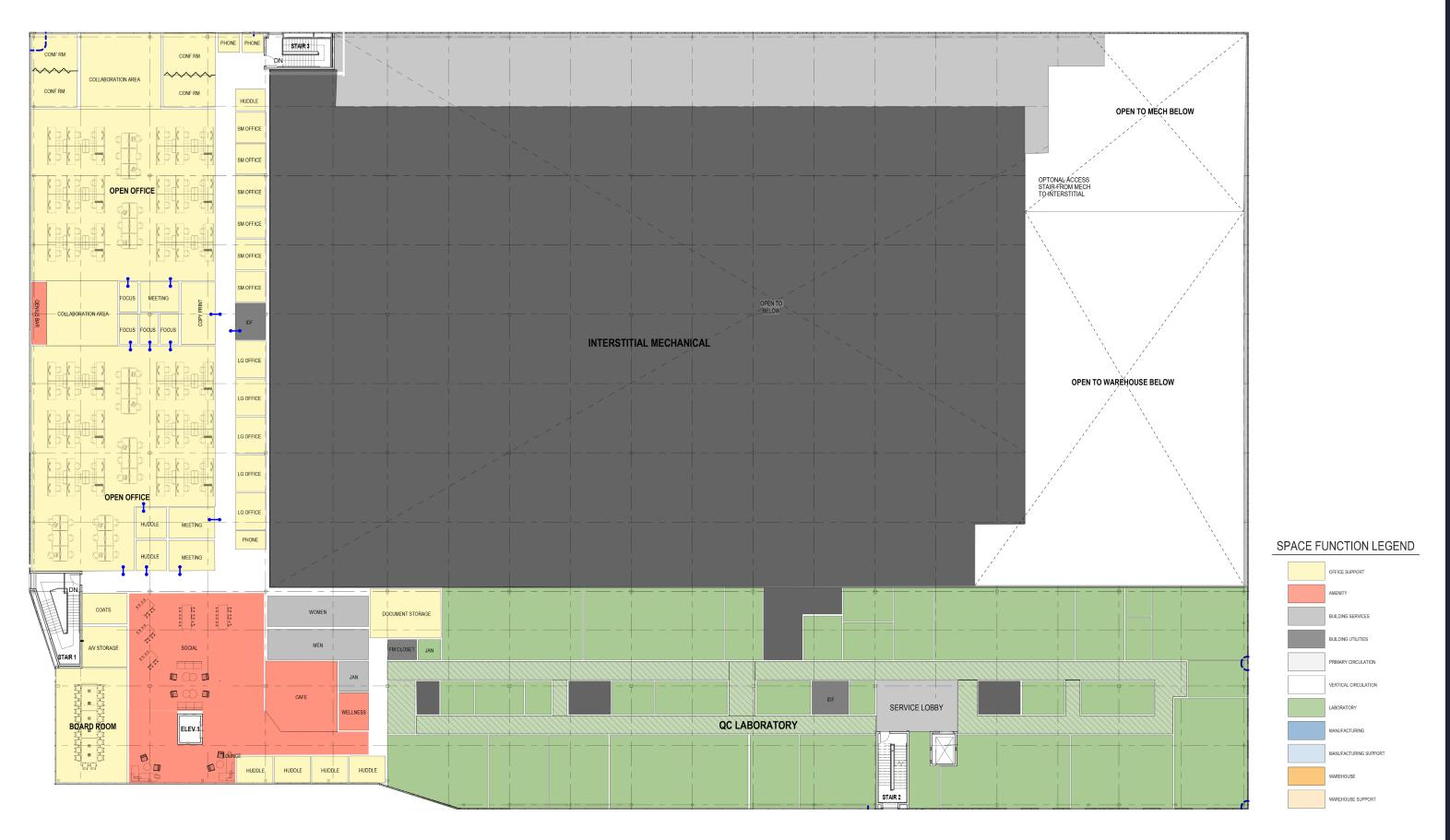
CORE & SHELL FLOOR PLAN



TEST FIT LOWER LOBBY & FIRST FLOOR



TEST FIT SECOND FLOOR





For more information, contact the leasing team:

SAM CROSSAN Executive Vice President sam.crossan@am.jll.com +1 617 316 6496

MOLLY HEATH Managing Director molly.heath@am.jll.com +1 617 316 6489

DON DOMORETSKY Managing Director don.domoretsky@am.jll.com +1 617 447 1376

ROB WALLES Managing Director robert.walles@am.jll.com +1 617 531 6405



